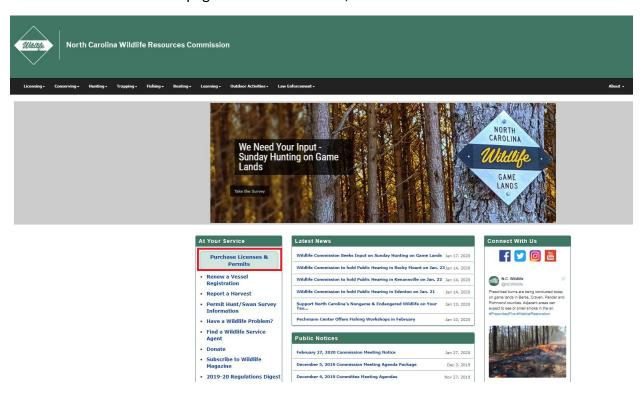
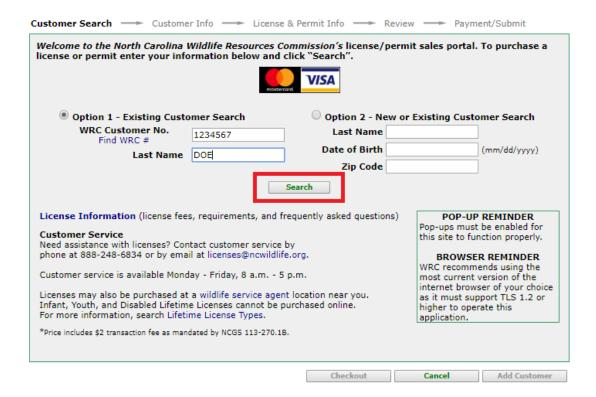
Field Trail Permit

Visit the NC Wildlife Resources Commission website at www.ncwildlife.org

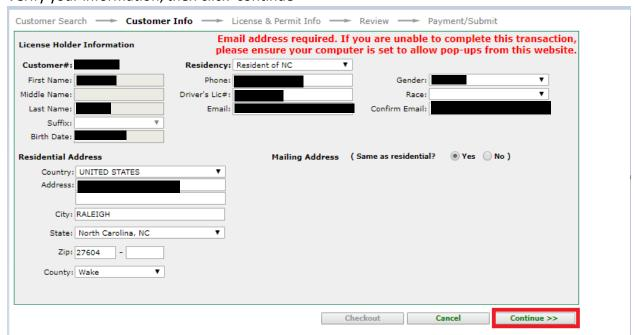
Scroll to the bottom of the page to 'At Your Service', click onto 'Purchase License & Permits'



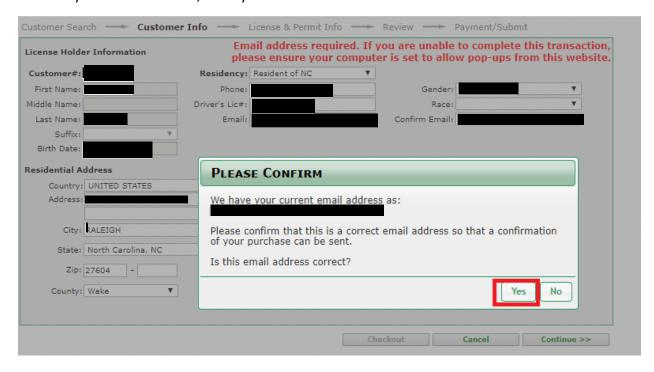
Enter your WRC customer number and last name



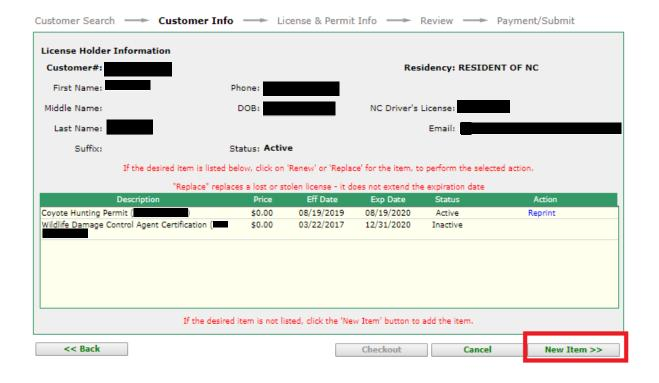
Verify your information, then click 'continue '



Confirm your email address, click 'yes' if correct or 'no' if incorrect



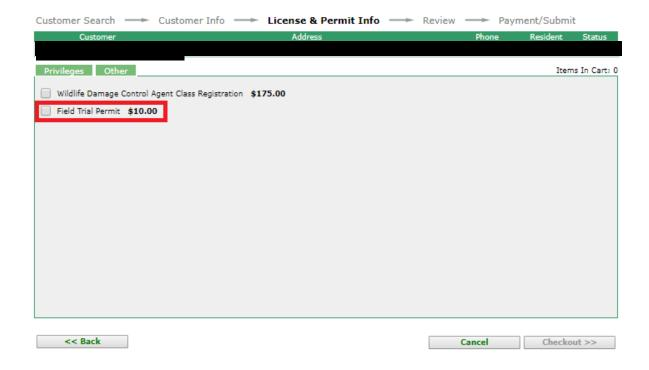
Click onto 'New Item'



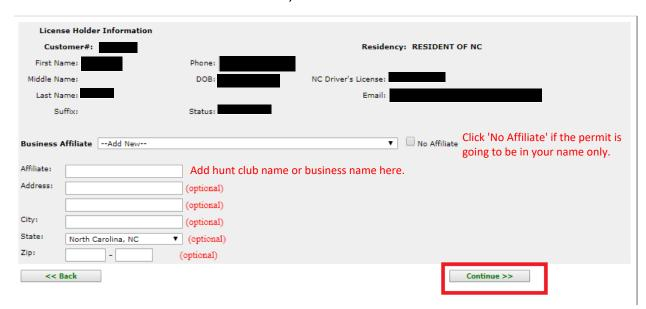
Click onto 'Regulated Activities Permits/Licenses

Please select the desired type of license:
Please select the desired type of license:
Coastal Fishing Only (CRFL)
OInland Fishing Only
Fishing Only Combination (Inland & Coastal Waters)
Hunting/Fishing Combinations (Inland & Coastal Waters)
OHunting Only
OTrapping Only
Permit Hunt Opportunities
Oprivileges Only (Big Game, Bear E-Stamp, Game Lands, State Waterfowl/Federal Duck Stamp, Big Game Report Cards-Exempt, Bonus Antlerless Deer)
Other Licenses/Permits (Hunt/Fish Guide, Recreational Commercial Gear License-RCGL, Feral Swine)
Regulated Activities Permits/Licenses
<< Back Checkout Cancel Continue >>

Click onto 'Field Trial Permit'



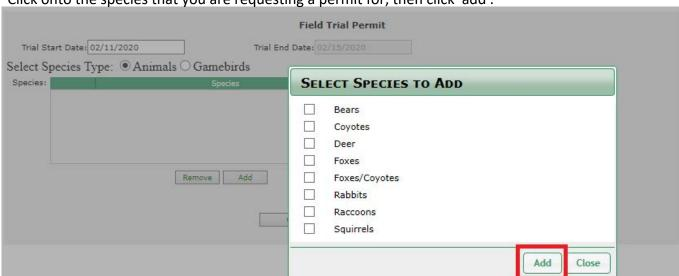
Add hunt club name or check 'No Affiliate', click onto 'Continue'



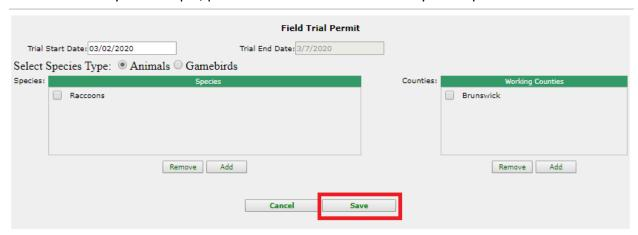
Complete permit request information and save.



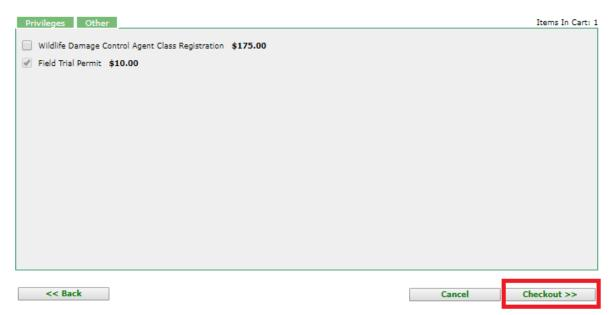
Click onto the species that you are requesting a permit for, then click 'add'.



Note: This is only an example, please enter the information for your request.



Click on to 'Checkout'



Verify purchase, click 'Continue'



Enter payment information then click onto 'Submit'



Please print the permit.

